### Manoharbhai Shikshan Prasarak Mandal Armori's



MAHATMA GANDHI ARTS, SCIENCE & LATE NASARUDDINBHAI PANJWANI COMMERCE COLLEGE ARMORI


Dist. Cadehroli (Maharashtra) 441–208 Affiliated to Gondwana University, Gadchiroli. Re-accredited by NAAC A with 3.02 CGPA

## ANNUAL QUALITY ASSURANCE REPORT AQAR : 2020-2021

CRITERION – V STUDENT SUPPORT & PROGRESSION

METRIC NO: ~

METRIC NAME: ~ Number of students benefited by scholarships and freeships provided by the Government during the year



Web: -	mgcollegearmori.ac.in
e-mail:	- macolleaearmori@amail.com
Phone:	- 07137-266558

2020-21: Criteria-V - Student Support.

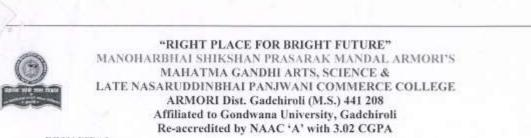
## SUPPORTING DOCUMENTS FOR THE STUDENTS BENEFITED BY THE GOVERNMENT SCHOLARSHIP/ FREESHIP

## 2020-2021

### CONTENT

SR. NO.	EVIDENCE PARTICULARS	PAGE NO.
1	SOP for Students Scholarship	1-2
2	JD Letter of the Central Sector Scholarship	3-5
3	Guidelines for the Central Sector Scholarship	6-13
4	Students Central Sector Scholarship form	14-15
5	Students Central Sector	16-19
5	Scholarship(Passbook Evidence)	

# SOP for Students Scholarship



PRINCIPAL Dr. Lalsingh H. Khalsa M. Sc., Ph. D. Mob. 9422153197 E-mail:lalsinghkhalsa@yahoo.com

S.T.D.: 07137 Office: 266558/266043 Web: mgcollegearmori.ac.in E-mail:mgcollege.armori@gmail.com

Letter No. MGC/

Date

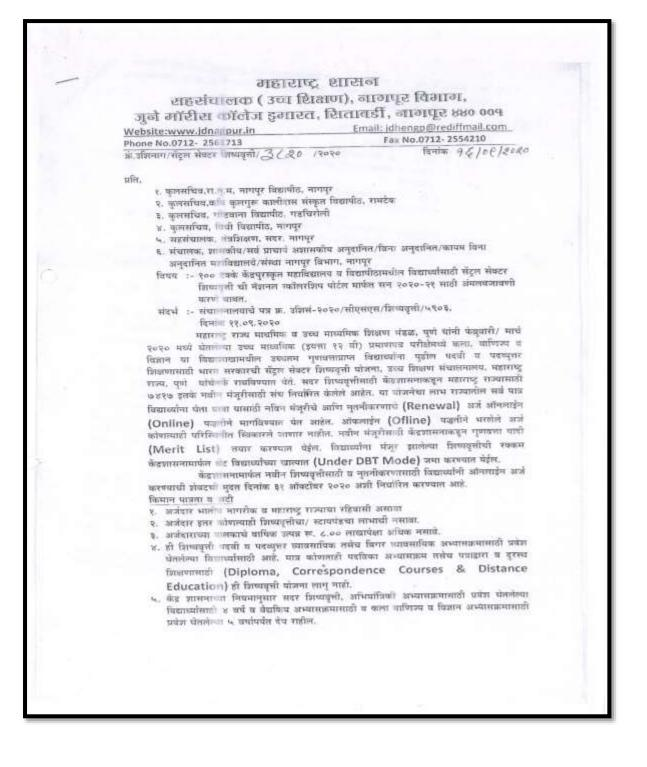
### Standard Operating Procedure for Student Scholarship/Freeships

The institution has established a standard operating procedure to assist needy, financially downtrodden but eligible students to obtain scholarships and freeship from government, non-government organizations, and other institutions. The details are given below:

- A dedicated clerical staff is to be assigned the responsibility of handling scholarship and fellowshiprelated matters, including online applications at the beginning of each academic session.
- The information related to scholarships and freeships has to be published in the college prospectus.
- · A nodal officer is to be appointed to handle scholarships and other related matters.
- Notices/circulars should be circulated among the students to give information related to scholarships/ Freeships received from the government or other agencies.
- An external agency is appointed to facilitate students' filling the online applications.
- Admission fees should be waived off for needy students.
- Admission fees should be waived off for students who excel in sports.
- Send proposals to non-government organizations for scholarship.
- · Encourage faculty to provide financial incentives to meritorious students.



## JD Letter of Central Sector Scholarship



१. ज्या महाविद्यालय/संख्यांनी त्यांचे KYC पूर्ण केले नाही त्यांनी KYC ऑमलाईन यज्जतीले NSP महाग्रिद्यालय/ संस्थेणठी सुधना षोटेल लॉगिन मधून पूर्ण करून च्याते. ২. বিত্যাআঁনী নবীৰ খনুৰ্বাত্ম (Fresh) জিৱা গ্ৰন্থিয়ব্যাত্ম (Renewal) আ জীবলাইন জয भरल्यानंतर महाविद्यालयांनी विद्यार्थ्यांनी अजांसोकत जोडलेल्या कामद्रपत्रावरून अजांची छाननी करून ऑनलाईन मजूरी देण्याची कार्यपद्धती पार पाडावी, संबंधिन महाविद्यालयांनी उच्च शिक्षण संचालनालयाने विजला युजर आच. ही. व पासवर्ड वापस्टन चिहित केलेल्या खेळेल लॉगोन कराये व पात्र विद्यार्थ्यांच अर्ज विहित मुदलीतच पुढील स्तरावर ऑनलाईन फॉरवर्ड फरावेत. अन्वथा सवर अर्ज अपान्न लयजण्यात येतील. सेंटल संकटर शिष्यवृत्ती सन २०२०-२१ साठी प्रभावी अंमलयजावणी करण्याची जवाववारी संबंधित धाचार्य/ संस्थाप्रमुख चांची शहोल. अर्जवाराच्या सोयीसाठी केद्रशासमाच्या मार्गदर्शक सुचना व SOP (standard operating procedure) www.dhepune.gov.in या संकेतस्वळावर उपल्बण करूम देण्यात आलेल्या वाहेत. शैक्षणिक संस्था व विद्यापीठे यांनी आपल्था स्तरावरून सवर योजना प्रभावीपणे राधविण्यासाठौ परिपञ्चकाकारं समेच औनलाइन सुविवेद्वारं विद्यार्थ्यांनाः सुचना देण्यात बाव्याल. महाविधालय/ गव्या यांनी विहीत कालमयदित कार्यवाही न केल्यास व विद्यार्थी फ्रिष्ठायुत्तीयाुमन वंचित राहिल्यास मार्चा अवस्वी जवाबवानी ही संबंधित महाविद्यालय/ संस्था मांची राहील याची नोंद च्यायी. (हो. महिंशकुमार साळ्खे) सहत्तंचालक, उच्च शिक्षण, मागपूर विभाग, मागपूर प्रातः :- मा. शिक्षण संचालक, उच्च शिक्षण, म. रा. पृषो-१ यांचे माहितीसाव सविनय सावर CIPAL M.G.Arts, Science & ate N.P Commerce College ARMORI, DistLGadchiroll

# **Guideline Central Sector Scholarship**

Government of India Ministry of Human Resource Development Department of Higher Education (Scholarship Bureau)

#### GUIDELINES

### CENTRAL SECTOR SCHEME OF SCHOLARSHIP FOR COLLEGE AND UNIVERSITY STUDENTS

AUGUST, 2018

#### Department of Higher Education Scholarship Bureau (National Scholarship Division)

#### GUIDELINES FOR THE CENTRAL SECTOR SCHEME OF SCHOLARSHIP FOR COLLEGE AND UNIVERSITY STUDENTS

#### 1. OBJECTIVE: -

To provide financial assistance to meritorious students from low income families to meet a part of their day-to-day expenses while pursuing higher studies.

#### 2. SCOPE: -

The scholarships are awarded on the basis of the results of Senior Secondary Examination. 82000 fresh scholarships per annum [41000 for boys and 41000 for girls] are awarded for pursuing graduate / postgraduate studies in colleges and universities and for professional courses, such as Medical, Engineering etc.

#### 3. ALLOCATION OF SCHOLARSHIPS: -

The total number of scholarships are divided amongst the State Education Boards based on the State's population in the age group of 18-25 years, after segregating share of CBSE and ICSE on the basis of number of students passing out from various Boards in the country. 50 % of the scholarship is earmarked for girls. The number of scholarships allotted to a State Education Board is distributed amongst pass outs of the Science, Commerce and Humanities streams in the ratio of 3:2:1. In case of shortfall in the number of applications, the scholarship slots could be inter-changed.

#### 4. ELIGIBILITY

Students who are above 80<sup>th</sup> percentile of successful candidates in the relevant stream from the respective Board of Examination in Class XII of 10+2 pattern or equivalent and pursuing regular courses (not correspondence or distance mode) in Colleges/Institutions recognized by All India Council of Technical Education, UGC Act, 1956, Medical Council of India, Dental Council of India and respective regulatory authorities and not availing benefit of any other scholarship scheme including State run scholarship schemes/Fee waiver and



reimbursement scheme are eligible under the scheme. Students pursuing Diploma courses are not eligible under the scheme.

#### 5. RESERVATION

Students belonging to reserved categories/weaker sections /minorities are eligible on the basis of merit, subject to Central Reservation Policy and internal earmarking. Reservations for the various categories are as follows : Scheduled Castes (SCs) 15 % , Scheduled Tribes (STs) 7.5 %, Other Backward Classes(OBCs) 27 % and horizontally 5 % for Physically Handicapped / Persons(s) with Disabilities (PwDs) in all the categories.

#### 6. ANNOUNCEMENT OF THE SCHEME AND SELECTION PROCEDURE

- National Scholarship Portal (NSP) <u>www.scholarships.gov.in</u> will be opened for online application in the month of June-July every year.
- 2) Class XII pass out students of the current Academic Year, who are above 80<sup>th</sup> percentile of the respective State Education Boards (SEBs) are eligible under the scheme and can apply on National Scholarship Portal (www.scholarship.gov.in), before the cut-off date. Physical application would not be accepted.
- 3) The online applications would be verified at two levels:
  - (i) By the Institute where the student is studying.
  - (ii) By the respective State Education Board.
- Applicant is required to submit requisite documents, such as [ Class 12<sup>th</sup> mark sheet, Income Certificate] to the Institute.
- Application which is not verified either by the institute or by the concerned State Education Board or by both will be treated as 'Invalid'.
- Merit list as per the State allocated quota would be generated from the verified applications.



#### 7. RATE OF SCHOLARSHIPS:

The rate of scholarship is Rs.10000/- per annum at Graduation level for first three years of College and University courses and Rs.20000/- per annum at Post-Graduation level. Students pursuing professional courses, in case, where the duration of course is five (5) years/Integrated course would get Rs.20000/- per annum in the 4<sup>th</sup> and 5<sup>th</sup> year. However, students pursuing technical courses such as B.Tech., B.Engg would get scholarship up to graduation level.

#### 8. PARENTAL INCOME CEILING:

The parental/family income ceiling is Rs. 8 lakh per annum for all categories under the scheme and would be applicable from the Academic Session 2018-19. Income certificate would be required for the fresh applicants only.

#### 9. DURATION OF SCHOLARSHIPS AND ITS RENEWAL

A student will be eligible for the scholarship for a total duration not exceeding 5 years. A scholarship under the scheme is renewable on year to year basis up to Post Graduate level in the same stream (except for the students pursuing technical courses leading to degree at graduation level).

If a scholar is unable to appear in the annual examination owing to illness and or on account of any unforeseen event, the award may be renewed for the next academic year on submission of medical certificate and other proof to satisfy the Head of the Institution who will certify that the student would have passed with required percentage of marks or equivalent Grade Point Average, had he/she appeared in the examination.

A scholar would be allowed to continue/renew his/her scholarship if, he/she changes the course of study to a stream not offered by his school Board in Class XII (e.g. Law, Fashion Technology, etc.). Students changing their college/institute of study would be allowed to continue/renew the scholarship provided the course of study and the institution is recognized.

10. For receiving scholarship benefit under Central Sector Scheme of Scholarship for College and University Students, an individual shall furnish proof of possession of Aadhaar or undergo Aadhaar authentication. Till the time Aadhaar is assigned to the individual, following alternative identifiers can be used:-



- (i) Aadhaar Enrolment ID slip
- (ii) Application made for Aadhaar enrolment
- (iii) Voter identity card
- (iv) Permanent Account Number
- (v) Passport
- (vi) Driving License
- (vii) Certificate of identity having photo of such member issued by a Gazetted Officer or a Tehsildar on an official letter head; (viii) Identity Card issued by the college or institute or university.
- (viii) Any other document with photo specified by the State Government:

Further, the students are required to have the bank accounts opened, especially, in their name for availing the benefits under the scheme. The scholarship will be disbursed directly into the bank accounts of the beneficiaries through Direct Benefit Transfer (DBT) mode. The student can track their payment status from the template "Know Your Payment" in the Public Financial Management System (PFMS) portal [<u>https://pfms.nic.in/Users/LoginDetails/Login.aspx</u>] either by indicating Aadhaar number or bank account number.

#### 11. PROCEDURE FOR RENEWAL OF SCHOLARSHIP

For students of Academic Year 2008-09 to 2014-15 (up to 3rd renewal)

Students who have passed Class XII in the Academic Year 2008-09 to 2014-15 (up to 3<sup>rd</sup> renewal) are required to obtain the renewal application blank form from the respective State Education Boards and submit the same duly certified from their respective institutions which is required to certify:

- (a) that the student has secured 60 % or more marks in the previous exam,
- (b) that the student has 75 % attendance and
- (c) that the student is not involved in any ragging activities.

#### For students of Academic Year 2014-15 (4th renewal) (Offline)

Students who have passed Class XII and have received fresh/renewal scholarship through the State Education Board concerned, are required to obtain the renewal application blank form from the respective State Education Boards and submit the same duly certified from their respective institutions which is required to certify:



-4-

(a) that the student has secured 50 % or more marks in the previous exam

(b) that the student has 75 % attendance and

(c) that the student is not involved in any ragging activities.

## For students of Academic Year 2015 and onwards through National Scholarship Portal

Students who have passed Class XII and have received fresh/renewal scholarship through the National Scholarship Portal (NSP) must apply online in the National Scholarship Portal (<u>www.scholarships.gov.in</u>) for the renewal scholarships. The 50 % and above criteria will be applicable prospectively i.e. for renewals becoming due from 2018-19 onwards.

Renewal applications sent directly to the Ministry of Human Resource Development shall not be accepted.

In case of any grievances/complaint regarding the above scheme the same may be registered to the following link <u>http://pgportal.gov.in/grievancenew.aspx</u>

<u>Contact us:</u> National Scholarship Division, Ministry of Human Resource Development, Department of Higher Education, West Block 1, 2<sup>nd</sup> Floor, Wing 6, Room No. 6, R. K. Puram, Sector 1, New Delhi 110066. Tele: 011-26172917, 26172491, 26165238

\*\*\*\*\*

PRINCIPAL M.G.Arta Scance & ate N.P. Constituence College accorde), Deut Gadoteroll

-5-

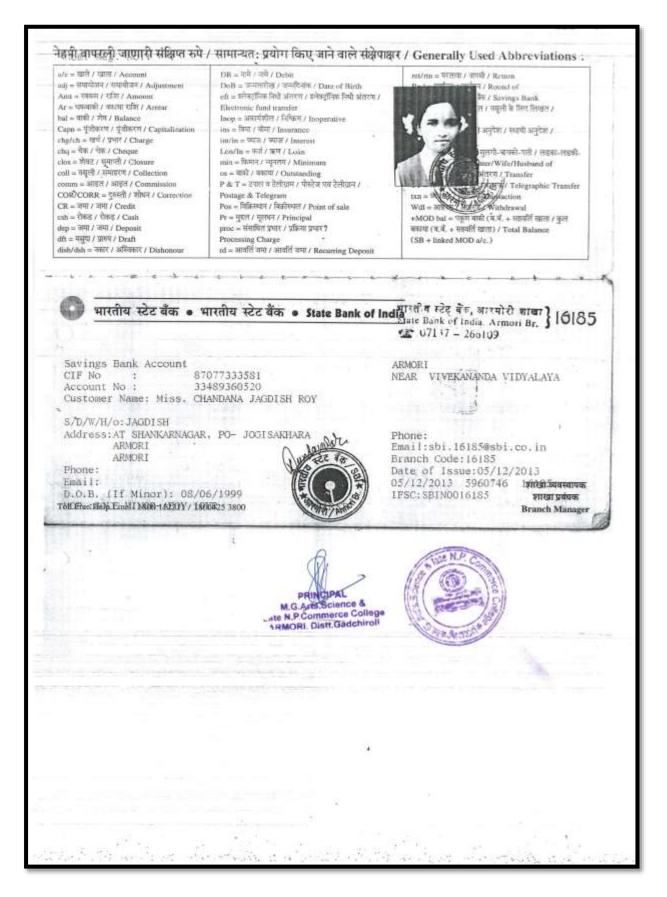
1         CBSE         5413           2         ICSE         577           3         Andhra Pradesh *         3527           4         Arunachal Pradesh 77         5           5         Assam 2002         6           6         Bihar 5624         7           7         Chattisgarh 1387         8           8         Delhi 1162         9           9         Goa 1113         10           10         Gujarat 3944         3944           11         Haryana 1591         12           12         Himachal Pradesh 461         461           13         Jammu & Kashmir 768         14           14         Jharkhand 1878         15           15         Karnataka 4237         16           16         Kerala 2324         7           17         Maharashtra 7417         18           18         Madhya Pradesh 4299         19           19         Manipur 181         166           21         Mizoram 75         22           22         Nagaland 176         23           23         Odisha 2736         24           24         Punjab 1902         25	S.	State	Quota (per year)		
2         ICSE         577           3         Andhra Pradesh *         3527           4         Arunachal Pradesh         77           5         Assam         2002           6         Bihar         5624           7         Chattisgarh         1387           8         Delhi         1162           9         Goa         113           10         Gujarat         3944           11         Haryana         1591           12         Himachal Pradesh         461           13         Jammu & Kashmir         768           14         Jharkhand         1878           15         Karnataka         4237           16         Kerala         2324           17         Maharashtra         7417           18         Madhya Pradesh         4299           19         Manipur         181           20         Meghalaya         166           21         Mizoram         75           22         Nagaland         176           23         Odisha         2736           24         Punjab         1902           25         Ra	No.	CRSE	5412		
3       Andhra Pradesh *       3527         4       Arunachal Pradesh       77         5       Assam       2002         6       Bihar       5624         7       Chattisgarh       1387         8       Delhi       1162         9       Goa       113         10       Gujarat       3944         11       Haryana       1591         12       Himachal Pradesh       461         13       Jarmu & Kashmir       768         14       Jharkhand       1878         15       Karnataka       4237         16       Kerala       2324         17       Maharashtra       7417         18       Madhya Pradesh       4299         19       Manipur       181         20       Meghalaya       166         21       Mizoram       75         22       Nagaland       176         23       Odisha       2736         24       Punjab       1902         25       Rajasthan       3978         26       Sikkim       44         27       Tamil Nadu       4883					
4       Arunachal Pradesh       77         5       Assam       2002         6       Bihar       5624         7       Chattisgarh       1387         8       Delhi       1162         9       Goa       113         10       Gujarat       3944         11       Haryana       1591         12       Himachal Pradesh       461         13       Jammu & Kashmir       768         14       Jharkhand       1878         15       Karnataka       4237         16       Kerala       2324         17       Maharashtra       7417         18       Madhya Pradesh       4299         19       Manipur       181         20       Meghalaya       166         21       Mizoram       75         22       Nagaland       176         23       Odisha       2736         24       Punjab       1902         25       Rajasthan       3978         26       Sikkim       44         27       Tamil Nadu       4883         28       Telangana *       2570			and the second sec		
5       Assam       2002         6       Bihar       5624         7       Chattisgarh       1387         8       Delhi       1162         9       Goa       113         10       Gujarat       3944         11       Haryana       1591         12       Himachal Pradesh       461         13       Jammu & Kashmir       768         14       Jharkhand       1878         15       Karnataka       4237         16       Kerala       2324         17       Maharashtra       7417         18       Madhya Pradesh       4299         19       Manipur       181         20       Meghalaya       166         21       Mizoram       75         22       Nagaland       176         23       Odisha       2736         24       Punjab       1902         25       Rajasthan       3978         26       Sikkim       44         27       Tamil Nadu       4883         28       Telangana *       2570         29       Tripura       236         <					
6       Bihar       5624         7       Chattisgarh       1387         8       Delhi       1162         9       Goa       113         10       Gujarat       3944         11       Haryana       1591         12       Himachal Pradesh       461         13       Jammu & Kashmir       768         14       Jharkhand       1878         15       Karnataka       4237         16       Kerala       2324         17       Maharashtra       7417         18       Madhya Pradesh       4299         19       Manipur       181         20       Meghalaya       166         21       Mizoram       75         22       Nagaland       176         23       Odisha       2736         24       Punjab       1902         25       Rajasthan       3978         26       Sikkim       44         27       Tamil Nadu       4883         28       Telangana *       2570         29       Tripura       236         30       UttarAknand       616			and the log of the log		
7       Chattisgarh       1387         8       Delhi       1162         9       Goa       113         10       Gujarat       3944         11       Haryana       1591         12       Himachal Pradesh       461         13       Jammu & Kashmir       768         14       Jharkhand       1878         15       Karnataka       4237         16       Kerala       2324         17       Maharashtra       7417         18       Madhya Pradesh       4299         19       Manipur       181         20       Meghalaya       166         21       Mizoram       75         22       Nagaland       176         23       Odisha       2736         24       Punjab       1902         25       Rajasthan       3978         26       Sikkim       44         27       Tamil Nadu       4883         28       Telangana *       2570         29       Tripura       236         30       Uttar Pradesh       11460         31       Uttarakhand       616					
8         Delhi         1162           9         Goa         113           10         Gujarat         3944           11         Haryana         1591           12         Himachal Pradesh         461           13         Jammu & Kashmir         768           14         Jharkhand         1878           15         Karnataka         4237           16         Kerala         2324           17         Maharashtra         7417           18         Madhya Pradesh         4299           19         Manipur         181           20         Meghalaya         166           21         Mizoram         75           22         Nagaland         176           23         Odisha         2736           24         Punjab         1902           25         Rajasthan         3978           26         Sikkim         44           27         Tamil Nadu         4883           28         Telangana *         2570           29         Tripura         236           30         UttarArhand         616           32         W			10.000		
9         Goa         113           10         Gujarat         3944           11         Haryana         1591           12         Himachal Pradesh         461           13         Jammu & Kashmir         768           14         Jharkhand         1878           15         Karnataka         4237           16         Kerala         2324           17         Maharashtra         7417           18         Madhya Pradesh         4299           19         Manipur         181           20         Meghalaya         166           21         Mizoram         75           22         Nagaland         176           23         Odisha         2736           24         Punjab         1902           25         Rajasthan         3978           26         Sikkim         44           27         Tamil Nadu         4883           28         Telangana *         2570           29         Tripura         236           30         Uttar Pradesh         11460           31         Uttarakhand         616           32	-				
10       Gujarat       3944         11       Haryana       1591         12       Himachal Pradesh       461         13       Jammu & Kashmir       768         14       Jharkhand       1878         15       Karnataka       4237         16       Kerala       2324         17       Maharashtra       7417         18       Madhya Pradesh       4299         19       Manipur       181         20       Meghalaya       166         21       Mizoram       75         22       Nagaland       176         23       Odisha       2736         24       Punjab       1902         25       Rajasthan       3978         26       Sikkim       44         27       Tamil Nadu       4883         28       Telangana *       2570         29       Tripura       236         30       Uttar Pradesh       11460         31       Uttarkhand       616         32       West Bengal       5941         33       Andaman & Nicobar       31         34       Chandigarh					
11       Haryana       1591         12       Himachal Pradesh       461         13       Jammu & Kashmir       768         14       Jharkhand       1878         15       Karnataka       4237         16       Kerala       2324         17       Maharashtra       7417         18       Madhya Pradesh       4299         19       Manipur       181         20       Meghalaya       166         21       Mizoram       75         22       Nagaland       176         23       Odisha       2736         24       Punjab       1902         25       Rajasthan       3978         26       Sikkim       44         27       Tamil Nadu       4883         28       Telangana *       2570         29       Tripura       236         30       Uttar Pradesh       11460         31       Uttarakhand       616         32       West Bengal       5941         33       Andaman & Nicobar       31         34       Chandigarh       82         35       Dadra & Nagar Haveli <td></td> <td>12770 TVX</td> <td></td>		12770 TVX			
12       Himachal Pradesh       461         13       Jammu & Kashmir       768         14       Jharkhand       1878         15       Karnataka       4237         16       Kerala       2324         17       Maharashtra       7417         18       Madhya Pradesh       4299         19       Manipur       181         20       Meghalaya       166         21       Mizoram       75         22       Nagaland       176         23       Odisha       2736         24       Punjab       1902         25       Rajasthan       3978         26       Sikkim       44         27       Tamil Nadu       4883         28       Telangana *       2570         29       Tripura       236         30       Uttar Pradesh       11460         31       Uttarakhand       616         32       West Bengal       5941         33       Andaman & Nicobar       31         34       Chandigarh       82         35       Dadra & Nagar Haveli       21         36       Daman & Diu </td <td></td> <td>Contracted Contractors to your</td> <td>- T.S. &amp; C</td>		Contracted Contractors to your	- T.S. & C		
13       Jammu & Kashmir       768         14       Jharkhand       1878         15       Karnataka       4237         16       Kerala       2324         17       Maharashtra       7417         18       Madhya Pradesh       4299         19       Manipur       181         20       Meghalaya       166         21       Mizoram       75         22       Nagaland       176         23       Odisha       2736         24       Punjab       1902         25       Rajasthan       3978         26       Sikkim       44         27       Tamil Nadu       4883         28       Telangana *       2570         29       Tripura       236         30       Uttar Pradesh       11460         31       Uttarakhand       616         32       West Bengal       5941         33       Andaman & Nicobar       31         34       Chandigarh       82         35       Dadra & Nagar Haveli       21         36       Daman & Diu       19         37       Lakshadweep			and states a		
14       Jharkhand       1878         15       Karnataka       4237         16       Kerala       2324         17       Maharashtra       7417         18       Madhya Pradesh       4299         19       Manipur       181         20       Meghalaya       166         21       Mizoram       75         22       Nagaland       176         23       Odisha       2736         24       Punjab       1902         25       Rajasthan       3978         26       Sikkim       44         27       Tamil Nadu       4883         28       Telangana *       2570         29       Tripura       236         30       UttarAkhand       616         32       West Bengal       5941         33       Andaman & Nicobar       31         34       Chandigarh       82         35       Dadra & Nagar Haveli       21         36       Daman & Diu       19         37       Lakshadweep       4         38       Puducherry       78         38       Puducherry       78 <td></td> <td>and the second se</td> <td></td>		and the second se			
15       Karnataka       4237         16       Kerala       2324         17       Maharashtra       7417         18       Madhya Pradesh       4299         19       Manipur       181         20       Meghalaya       166         21       Mizoram       75         22       Nagaland       176         23       Odisha       2736         24       Punjab       1902         25       Rajasthan       3978         26       Sikkim       44         27       Tamil Nadu       4883         28       Telangana *       2570         29       Tripura       236         30       Uttar Pradesh       11460         31       Uttarakhand       616         32       West Bengal       5941         33       Andaman & Nicobar       31         34       Chandigarh       82         35       Dadra & Nagar Haveli       21         36       Daman & Diu       19         37       Lakshadweep       4         38       Puducherry       78         38       Puducherry		a state of the second se	and the second se		
16       Kerala       2324         17       Maharashtra       7417         18       Madhya Pradesh       4299         19       Manipur       181         20       Meghalaya       166         21       Mizoram       75         22       Nagaland       176         23       Odisha       2736         24       Punjab       1902         25       Rajasthan       3978         26       Sikkim       44         27       Tamil Nadu       4883         28       Telangana *       2570         29       Tripura       236         30       Uttar Pradesh       11460         31       Uttarakhand       616         32       West Bengal       5941         33       Andaman & Nicobar       31         34       Chandigarh       82         35       Dadra & Nagar Haveli       21         36       Daman & Diu       19         37       Lakshadweep       4         38       Puducherry       78         38       Puducherry       78         38       Total: -       820					
17       Maharashtra       7417         18       Madhya Pradesh       4299         19       Manipur       181         20       Meghalaya       166         21       Mizoram       75         22       Nagaland       176         23       Odisha       2736         24       Punjab       1902         25       Rajasthan       3978         26       Sikkim       44         27       Tamil Nadu       4883         28       Telangana *       2570         29       Tripura       236         30       Uttar Pradesh       11460         31       Uttarakhand       616         32       West Bengal       5941         33       Andaman & Nicobar       31         34       Chandigarh       82         35       Dadra & Nagar Haveli       21         36       Daman & Diu       19         37       Lakshadweep       4         38       Puducherry       78         38       Puducherry       78         38       Puducherry       78         38       Total: -       8		and the second se			
18       Madhya Pradesh       4299         19       Manipur       181         20       Meghalaya       166         21       Mizoram       75         22       Nagaland       176         23       Odisha       2736         24       Punjab       1902         25       Rajasthan       3978         26       Sikkim       44         27       Tamil Nadu       4883         28       Telangana *       2570         29       Tripura       236         30       Uttar Pradesh       11460         31       Uttarakhand       616         32       West Bengal       5941         33       Andaman & Nicobar       31         34       Chandigarh       82         35       Dadra & Nagar Haveli       21         36       Daman & Diu       19         37       Lakshadweep       4         38       Puducherry       78         38       Puducherry       78         37       Lakshadweep       4         38       Puducherry       78         39       Total: -       8200	0.2				
19       Manipur       181         20       Meghalaya       166         21       Mizoram       75         22       Nagaland       176         23       Odisha       2736         24       Punjab       1902         25       Rajasthan       3978         26       Sikkim       44         27       Tamil Nadu       4883         28       Telangana *       2570         29       Tripura       236         30       Uttar Pradesh       11460         31       Uttarakhand       616         32       West Bengal       5941         33       Andaman & Nicobar       31         34       Chandigarh       82         35       Dadra & Nagar Haveli       21         36       Daman & Diu       19         37       Lakshadweep       4         38       Puducherry       78         38       Puducherry       78         37       Lakshadweep       4         38       Puducherry       78         39       Total: -       82000					
20         Meghalaya         166           21         Mizoram         75           22         Nagaland         176           23         Odisha         2736           24         Punjab         1902           25         Rajasthan         3978           26         Sikkim         44           27         Tamil Nadu         4883           28         Telangana *         2570           29         Tripura         236           30         Uttar Pradesh         11460           31         Uttarakhand         616           32         West Bengal         5941           33         Andaman & Nicobar         31           34         Chandigarh         82           35         Dadra & Nagar Haveli         21           36         Daman & Diu         19           37         Lakshadweep         4           38         Puducherry         78           38         Puducherry         78           37         Lakshadweep         4           38         Puducherry         78           38         Puducherry         78           3			and the second se		
21       Mizoram       75         22       Nagaland       176         23       Odisha       2736         24       Punjab       1902         25       Rajasthan       3978         26       Sikkim       44         27       Tamil Nadu       4883         28       Telangana *       2570         29       Tripura       236         30       Uttar Pradesh       11460         31       Uttarakhand       616         32       West Bengal       5941         33       Andaman & Nicobar       31         34       Chandigarh       82         35       Dadra & Nagar Haveli       21         36       Daman & Diu       19         37       Lakshadweep       4         38       Puducherry       78          Total: -       82000         *       Note: -       Bifurcation of Quota of unified State					
22       Nagaland       176         23       Odisha       2736         24       Punjab       1902         25       Rajasthan       3978         26       Sikkim       44         27       Tamil Nadu       4883         28       Telangana *       2570         29       Tripura       236         30       Uttar Pradesh       11460         31       Uttarakhand       616         32       West Bengal       5941         33       Andaman & Nicobar       31         34       Chandigarh       82         35       Dadra & Nagar Haveli       21         36       Daman & Diu       19         37       Lakshadweep       4         38       Puducherry       78         Total: -       82000         *       Note: -       Bifurcation of Quota of unified State	A.M	The second s			
23         Odisha         2736           24         Punjab         1902           25         Rajasthan         3978           26         Sikkim         44           27         Tamil Nadu         4883           28         Telangana *         2570           29         Tripura         236           30         Uttar Pradesh         11460           31         Uttarakhand         616           32         West Bengal         5941           33         Andaman & Nicobar         31           34         Chandigarh         82           35         Dadra & Nagar Haveli         21           36         Daman & Diu         19           37         Lakshadweep         4           38         Puducherry         78           Total: -         82000           *         Note: -         Bifurcation of Quota of unified State					
24       Punjab       1902         25       Rajasthan       3978         26       Sikkim       44         27       Tamil Nadu       4883         28       Telangana *       2570         29       Tripura       236         30       Uttar Pradesh       11460         31       Uttarakhand       616         32       West Bengal       5941         33       Andaman & Nicobar       31         34       Chandigarh       82         35       Dadra & Nagar Haveli       21         36       Daman & Diu       19         37       Lakshadweep       4         38       Puducherry       78         Total: -       82000         *       Note: - Bifurcation of Quota of unified State					
25       Rajasthan       3978         26       Sikkim       44         27       Tamil Nadu       4883         28       Telangana *       2570         29       Tripura       236         30       Uttar Pradesh       11460         31       Uttarakhand       616         32       West Bengal       5941         33       Andaman & Nicobar       31         34       Chandigarh       82         35       Dadra & Nagar Haveli       21         36       Daman & Diu       19         37       Lakshadweep       4         38       Puducherry       78         Total: -         *       Note: -       Bifurcation of Quota of unified State	2011		770 750		
26         Sikkim         44           27         Tamil Nadu         4883           28         Telangana *         2570           29         Tripura         236           30         Uttar Pradesh         11460           31         Uttarakhand         616           32         West Bengal         5941           33         Andaman & Nicobar         31           34         Chandigarh         82           35         Dadra & Nagar Haveli         21           36         Daman & Diu         19           37         Lakshadweep         4           38         Puducherry         78           Total: -         82000           *         Note: -         Bifurcation of Quota of unified State	100 million -				
27       Tamil Nadu       4883         28       Telangana *       2570         29       Tripura       236         30       Uttar Pradesh       11460         31       Uttarakhand       616         32       West Bengal       5941         33       Andaman & Nicobar       31         34       Chandigarh       82         35       Dadra & Nagar Haveli       21         36       Daman & Diu       19         37       Lakshadweep       4         38       Puducherry       78         Total: -         *       Note: -       Bifurcation of Quota of unified State		A STATE OF A			
28         Telangana *         2570           29         Tripura         236           30         Uttar Pradesh         11460           31         Uttarakhand         616           32         West Bengal         5941           33         Andaman & Nicobar         31           34         Chandigarh         82           35         Dadra & Nagar Haveli         21           36         Daman & Diu         19           37         Lakshadweep         4           38         Puducherry         78           Total: -           * Note: - Bifurcation of Quota of unified State					
29         Tripura         236           30         Uttar Pradesh         11460           31         Uttarakhand         616           32         West Bengal         5941           33         Andaman & Nicobar         31           34         Chandigarh         82           35         Dadra & Nagar Haveli         21           36         Daman & Diu         19           37         Lakshadweep         4           38         Puducherry         78           Total: -           *         Note: -         Bifurcation of Quota of unified State					
30         Uttar Pradesh         11460           31         Uttarakhand         616           32         West Bengal         5941           33         Andaman & Nicobar         31           34         Chandigarh         82           35         Dadra & Nagar Haveli         21           36         Daman & Diu         19           37         Lakshadweep         4           38         Puducherry         78           Total: -           *         Note: -         Bifurcation of Quota of unified State	20.77				
31     Uttarakhand     616       32     West Bengal     5941       33     Andaman & Nicobar     31       34     Chandigarh     82       35     Dadra & Nagar Haveli     21       36     Daman & Diu     19       37     Lakshadweep     4       38     Puducherry     78       Total: -       82000			and the second sec		
32     West Bengal     5941       33     Andaman & Nicobar     31       34     Chandigarh     82       35     Dadra & Nagar Haveli     21       36     Daman & Diu     19       37     Lakshadweep     4       38     Puducherry     78       Total: -       82000       * Note: - Bifurcation of Quota of unified State	2.0				
33     Andaman & Nicobar     31       34     Chandigarh     82       35     Dadra & Nagar Haveli     21       36     Daman & Diu     19       37     Lakshadweep     4       38     Puducherry     78       Total: -       82000			a second s		
34     Chandigarh     82       35     Dadra & Nagar Haveli     21       36     Daman & Diu     19       37     Lakshadweep     4       38     Puducherry     78       Total: -       82000       * Note: - Bifurcation of Quota of unified State					
35     Dadra & Nagar Haveli     21       36     Daman & Diu     19       37     Lakshadweep     4       38     Puducherry     78       Total: -       82000       * Note: - Bifurcation of Quota of unified State	1.721		1700.0		
36     Daman & Diu     19       37     Lakshadweep     4       38     Puducherry     78       Total: -     82000       * Note: - Bifurcation of Quota of unified State			1.000		
37     Lakshadweep     4       38     Puducherry     78       Total: -     82000       * Note: - Bifurcation of Quota of unified State					
38         Puducherry         78           Total: -         82000           * Note: - Bifurcation of Quota of unified State					
Total: - 82000 * Note: - Bifurcation of Quota of unified State	<u></u>		1.1.1.1		
* Note: - Bifurcation of Quota of unified State	20				
가는 그런 사람이 있는 것은 것이 이야지 않는 것이 있는 것이 없는 것이 있는 것이 없는 것이 않는 것이 없는 것이 없다. 것이 없는 것이 없다. 있는 것이 없는 것이 없는 것이 없는 것이 없는 것이 없다. 것이 없는 것이 없다. 것이 없는 것이 없는 것이 없는 것이 없는 것이 없다. 것이 없는 것이 없다. 것이 없는 것이 없는 것이 없는 것이 없는 것이 있	h No		and the second		
Andhra Pradesh (6097) divided between the new State Telangana (2570) and Andhra Pradesh (3527) vide letter 1-42/2014-NS-I (AP) dated 17.09.2014.	Andhı Telanş	a Pradesh (6097) divide gana (2570) and Andhra	ed between the new State Pradesh (3527) vide letter		

- 6 -

# Student's Central Sector Scholarship Form

APPLICATION ID	MH201718010722011	RENEWAL DATE	13/09/2019	
APPLIED FOR SCHEME	CENTRAL SECTOR SCHEME OF SCI STUDENTS			
STATE OF DOMICILE	MAHARASHTRA	SCHOLARSHIP CATEGORY	POST MATRIC/TOP CLASS/MCM	
NAME OF STUDENT	CHANDANA JAGDISH ROY	DATE OF BIRTH (DD/MM/YYYY)	08/06/1999	
GENDER	FEMALE	RELIGION	HINDU	
COMMUNITY/CATEGORY	GENERAL	FATHERS NAME	JAGDISH KALIKANT ROY	
MOTHERS NAME	BIJALI JAGDISH ROY	ANNUAL FAMILY INCOME	42000	
AADHAR NUMBER	960624160667	MOBILE NUMBER	8379036421	
EMAIL IÐ	CHANDANAROY1999@GMAIL.COM	DAY SCHOLAR/HOSTELER	DAY SCHOĻAR	
ACADEMIC DETAILS				
and the second	MAHATMA GANDHI ARTS COMMEN	and the second se	personal second s	
the second s	BACHELOR OF SCIENCE(SCIENCE)	CLASS START DATE	01/07/2019	
PRESENT YEAR	3	MODE OF STUDY	REGULAR/FULL TIME	
PREVIOUS BOARD/UNIVER	RSITY NAME			
PREVIOUS CLASS/COURSE NAME	BACHELOR OF SCIENCE(SCIENCE)	PREVIOUS PASSING YEAR	2	
PREVIOUS CLASS(%)	78	10TH CLASS ROLL NO.	J162520	
10TH CLASS PASSING YEAR	2015	10TH CLASS BOARD NAME	MAHARASHTRA STATE BOARD OF SECONDARY & HIGHER SECONDARY EDUCATION, PUNE	
12TH CLASS ROLL NO.	N057446	12TH CLASS PASSING YEAR	2017	
12TH CLASS BOARD NAME		MAHARASHTRA STATE BOARD OF SECONDARY HIGHER SECONDARY EDUCATION, PUNE		
ADMISSION FEE	1388	TUITION FEE	800	
MISC FEE	0			
	NO	IS DISABLED	NO	
		PERCENTAGE OF		
TYPE OF DISABILITY	-	DISABILITY	-	
MARITAL STATUS	UN MARRIED			
IFSC CODE	SBIN0016185	BANK ACCOUNT NUMBER	33489360520	
CUNTACT DETAILS				
and the second se	MAHARASHTRA	DISTRICT	GADCHIROLI	
BLOCK	ARMORI			
ADDRESS	AT SHANKARNAGAR POST JOGISAKHARA TA ARMORI DIST GADCHIROLI	PIN CODE	441208	
SIGNATU	RE OF CANDIDATE		URE OF HEAD OF TE/COLLEGE WITH STAMP	
STATE BLOCK ADDRESS	MAHARASHTRA ARMORI AT SHANKARNAGAR POST JOGISAKHARA TA ARMORI DIST GADCHIROLI	DISTRICT PIN CODE	GADCHIROI 441208	

Student's Central Sector Scholarship Passbook Evidence



			100000	BALANCE
	and N	1815) Etc.	1(633)	DALOUST
			reacht Tornard	5032.50Ct
A CONTRACTOR OF A CONTRACT OF		和称。我		4037.0001
2.05.17 CASH WITHDRAWAL SELF		1500.00	1.77	2532.00Cr
HCI B41: 0.00 C(r B41: 2532.00 Cr:+WOD BAL: 0.00 			10005.00	12532.00Cr
<pre>Poil Pail: 0.00 Gir Bal: 12532.00 Cri+WOD BAL: 0.00 . CPUM GIUMORAWAL 2017</pre>		2006.00		10532.0001
10 10 10 10 10 10 10 10 10 0 0 0 0 0 0		4		112
		57.5		5474,5627
				- * 2045 2015 (
Q				
127752 CAR 241 4045.30 Cri+860 3421 0.00 Car 2010.0041 2017		1903-54		1045:30Cr
			26.05	3031.30Cr
[2] The second secon		2405.95		1041.3007
Initian Consecut Ckeckin			21.00	1103.50Cr
11 Was 33 Jaberit		23.60		1075.90Cr
(8.22.1) Wak 28 14411		23.60		1055.30Cr 1065.30Cr
15.45.18 INTEREST CREDIT 11.03.18 WAS SE Debit		23.60	9,00	1041.70Cr
63.04.18 #PH 3331802943986 17908CA 37453-	and the second		10000.00	11041.7001
TRANSFER FROM SHE416105217	S. P.	A CONTRACTOR OF THE OWNER OWNER OWNER OF THE OWNER OWNE OWNER OWNE	90.00	11131.7007
15.05.18 INTEREST CREDIT 13.07.18 CASH DEPOSIT SELF			10000.00	21131.70Cr
Ter: Rai: A.00 Cis Eal: 21131.70 Cr:+NOD RAL: 0.00				100000000000000000000000000000000000000
and a construction of the second s				0
ARE 30	PRINCIPAL G.Arts, Science & P. Commerce Col Nei Distt.Gadchin	lege	Contraction Contraction	
	2			

DATE PARTICULARS CHERUE ND. DEBIT CREDIT RALANCE. -----Brought Forward 5590.70Cr 05.10.19 004975628209769601 AEPS WOL TXN 8KD 1476 1000.00 4590.70Cr 035864470021 OF NICT TECHNOLOGIES PVT AT 10521 DAU, RURAL BANKING, GIT, MUMBAI 01.11.19 PFM PF19304005466 Conveyance PMKVY BIS 3333.60 7924.30Cr 59941BL05215 AY 10521 DAU,RURAL BANKING,GIT,MLMBAI 25.12.19 INTEREST CREDIT Uncl Bal: 0.00 Cir Bal: 7980.30 Cr;+MDD BAL: 0.00 56.00 7980.30Cr 11.01.25 00145 095MioTe6614 HoneyTRI Tell 263 1476 SHOULDS GISGLATION OF WAY DELWELINGS 977 AT 10041 DELYSONE DEWING, 017, MARKET and hair olde. Shi anis 17500.00 Er, HER, BALL 0.00 Status Harmers and 118.00 19098.30Cr - ----02.04.20 5032004945715 580811-5032004940066 17905 10000.00 28098.30Cr 599411105212 AT 10521 DAU, RURAL BANKING, GIT, MUMBAI 25.06.20 INTEREST CREDIT 192.00 28290.30Cr 25.09.20 INTEREST CREDIT 192.00 28482.30Cr 04.11.20 CASH DEPOSIT SELF 10000.00 38482.30Cr AT 16185 ARMORI Uncl Bal: 0.00 Clr Bal: 38482.30 Cr;+MOD BAL: 0.00 PRINCIPAL M.G.Arts, Science & \_ate N.P.Commerce College ARMORI, Distt Gadchiroll Sec. The stre av. si 14100